

# ABMU Finance Dept. WG Agency Cap Financial Summary

Month 02 FY 2018/2019

#### Summary Assumptions & Data Issues

#### 1. Primary Data Source:

- Information to produce the reports are taken from the Health Board's Financial Ledger system and report all costs allocated to Medical Agency and ADH codes.
- Information in the Ledger will include actual expenditure and accruals.

#### 2. Source Data Medac Process:

At the end of each month Medac provide the Health Board with a report on the bookings made within that month. The bookings made in the month are then compared to the actual payments made via the payroll system for the same period. Where payments are outstanding an accrual is included based on the value of the bookings made using the data provided by Medacs.

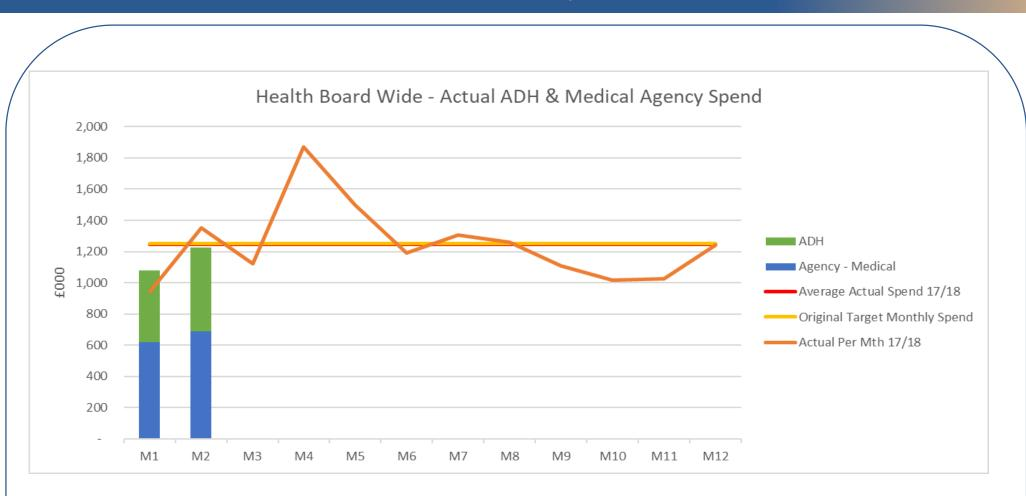
#### 3. Source Data ADH Process:

- From 1<sup>st</sup> April 2018 the accrual is based on the booking information provided to Finance/Medical HR at the end of each month. Similar to the Medacs process, the bookings made in month are then compared to the the actual payments made via the payroll system for the same period. Where payments are outstanding an accrual is included based on the value of the bookings made using the data provided by Medacs.
- The accuracy of the financial position is dependent on the information submitted to Finance/Medical HR by the Units. Medical HR have provided training as well as issuing communication to those key individuals within the Units who are the holders of the ADH information.

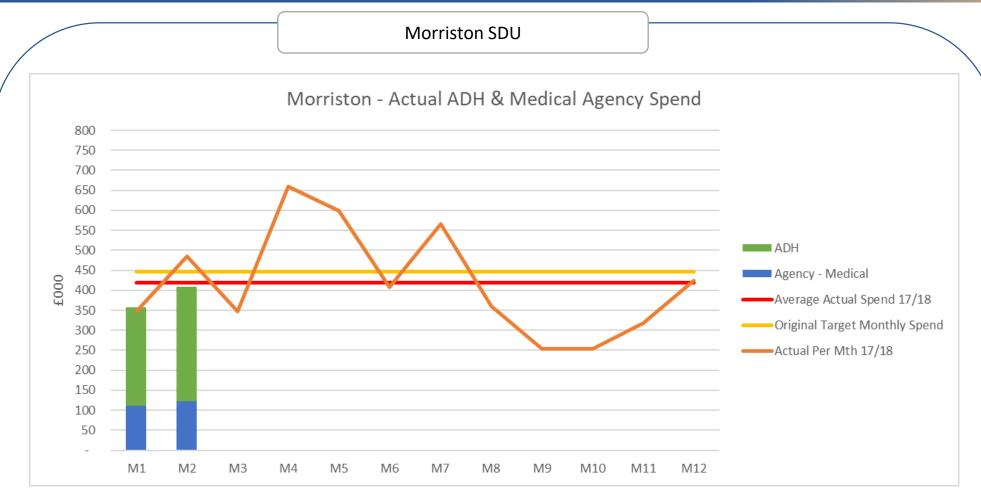
#### 4. Modelling & Savings Target

- During the implementation of the cap the Health Board undertook a modelling exercise to determine the savings to be delivered.
- The modeling work based on expenditure between Oct 16 and Nov 17 estimated an annual saving for the Health Board of £1.5m FYE.
- Based on the modelling work undertake the Health Bard had a monthly target of average monthly spend from 2016/2017 less impact of the savings derived from the modelling work. This target is depicted in the graphs as a yellow line.
- To assist the reader a red line has been added to the graphs to depict the average monthly spend from 2017/2018 and an orange line added to reflect the actual spend each month from 2017/2018.
- NOTE this report is using the Financial Ledger system and cannot reflect whether any changes in expenditure patterns are as a result of the WG cap or changes in volume.

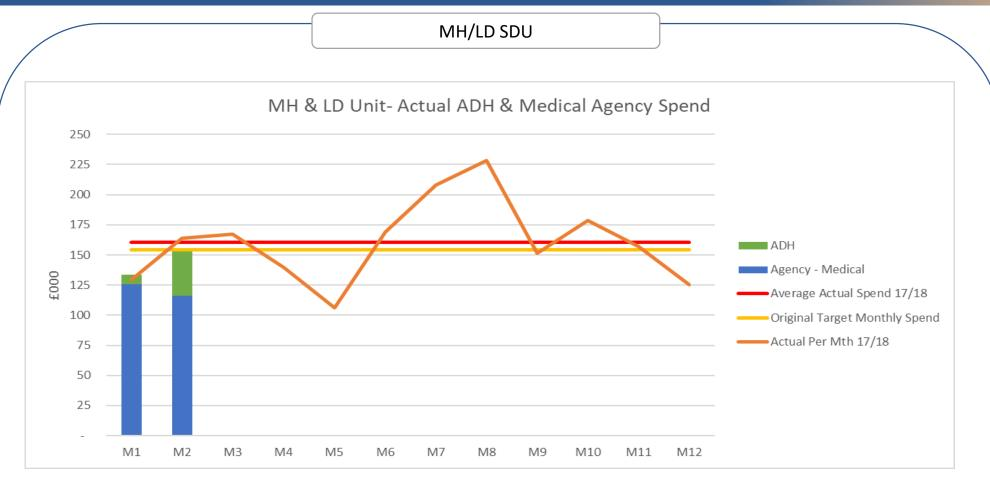
### Section 1: Health Board Wide Summary



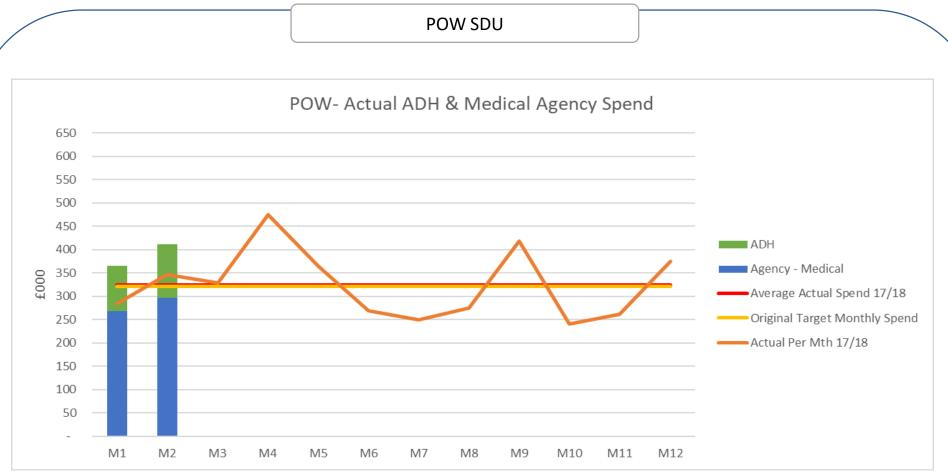
	Average Actual Actual Spend 18/19												
	Monthly Spend 17/18	M1	M2	M3	M4	M5	M6	M7	M8	М9	M10	M11	M12
	£000	£000	£000	£000	£000	£000	£000	£000	£000	£000	£000	£000	£000
Agency - Medical	663	619	688										
ADH	581	460	536										
Total Agency & ADH	1,245	1,079	1,224	=	-	-	-	-	-	-	-	-	-



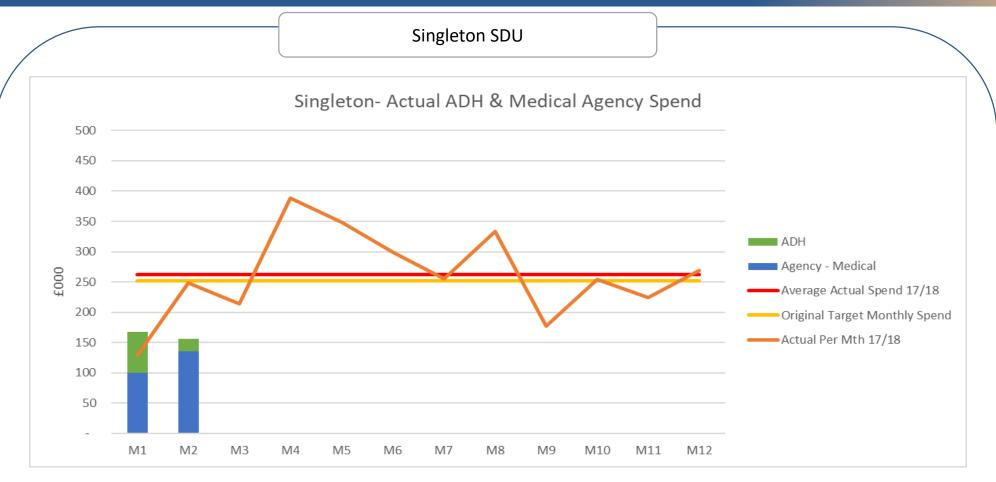
	Average Actual Spend 18/19												
	Monthly Spend 17/18	M1	M2	М3	M4	M5	M6	M7	M8	М9	M10	M11	M12
	£000	£000	£000	£000	£000	£000	£000	£000	£000	£000	£000	£000	£000
Agency - Medical	160	112	122										
ADH	259	246	286										
Total Agency & ADH	418	358	408	-	-	-	-	-	-	-	-	-	-



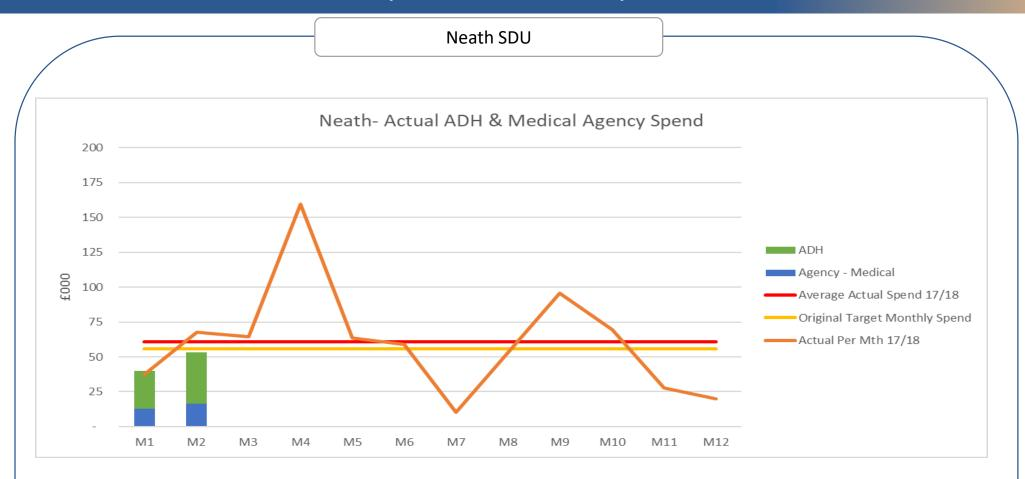
	Average Actual Monthly Spend 17/18	M1												
	£000	£000	£000	£000	£000	£000	£000	£000	£000	£000	£000	£000	£000	
Agency - Medical	130	126	116											
ADH	30	8	38											
Total Agency & ADH	160	134	154	-	-	-	-	-	-	-	-	-	-	



	Average Actual	·	Actual Spend 18/19										
	Monthly Spend 17/18	M1	M2	M3	M4	M5	M6	M7	M8	M9	M10	M11	M12
	£000	£000	£000	£000	£000	£000	£000	£000	£000	£000	£000	£000	£000
Agency - Medical	198	269	296										
ADH	126	97	116										
Total Agency & ADH	324	366	412	-	-	-	-	-	-	-	-	-	-



	Average Actual	· · ·											
	Monthly Spend 17/18	M1	M2	М3	M4	M5	M6	M7	M8	M9	M10	M11	M12
	£000	£000	£000	£000	£000	£000	£000	£000	£000	£000	£000	£000	£000
Agency - Medical	141	99	135										
ADH	120	68	21										
Total Agency & ADH	262	167	156	-	-	-	-	-	-	-	-	-	-



	Average Actual Spend 18/19												
	Monthly Spend 17/18	M1	M2	M3	M4	M5	M6	M7	M8	M9	M10	M11	M12
	£000	£000	£000	£000	£000	£000	£000	£000	£000	£000	£000	£000	£000
Agency - Medical	33	13	17										
ADH	28	27	36										
Total Agency & ADH	61	40	53	-	-	-	-	-	-	-	-	-	-